

### **LIGHTING POWER**

DN STAGE LEFT 400A 3 PHASE

TAILS REQUIRED

50' FEEDER NEEDED TO GET UPSTAGE LEFT

125' FEEDER NEEDED TO GET UPSTAGE RIGHT

CAM-LOCK PASS THROUGH OFF STAGE LEFT

FROM SLS LIGHTING DISTRIBUTION

### **AUDIO POWER**

DN STAGE LEFT 200A 3 PHASE

50' FEEDER NEEDED TO GET TO MONITOR POSITION STAGE LEFT

TAILS REQUIRED

CAM-LOCK PASS THROUGH LOCATED IN MONITOR POSITION

FROM SLS AUDIO DISTRIBUTION



BUSES, TRUCKS & TRAILERS: ALL PARK FACING NORTH.

TRUCKS/TRAILERS: PULL UP ON THEATRE SIDE OF BURDICK,
LEAVING PLENTY OF ROOM IN THE BACK FOR LOADING. DO NOT PARK
PAST "LOADING ZONE" SIGNS AS THIS IS A FIRE LANE.

BUSES: PARK ACROSS FROM THEATRE ON BURDICK AT HOODED METERS.
SHORE POWER LIVES THERE.

OTHER VEHICLES: USE LOT 14 OR 3 - BOTH SOUTH OF THEATRE OFF BURDICK.

QUESTIONS? CALL NICOLE AT 269-216-5555

## DRESSING ROOM/TOUR PRODUCTION OFFICE/CATERING

#### **LOWER LEVEL**

1	Green Room
1	Production Office
4	Dressing Rooms 8' x 11'
1	Kitchen/Food Prep Room
1	Dining Space 20' x 15'
1	Common Bathroom with Multiple Stalls
1	Shower Room

#### **SECOND LEVEL**

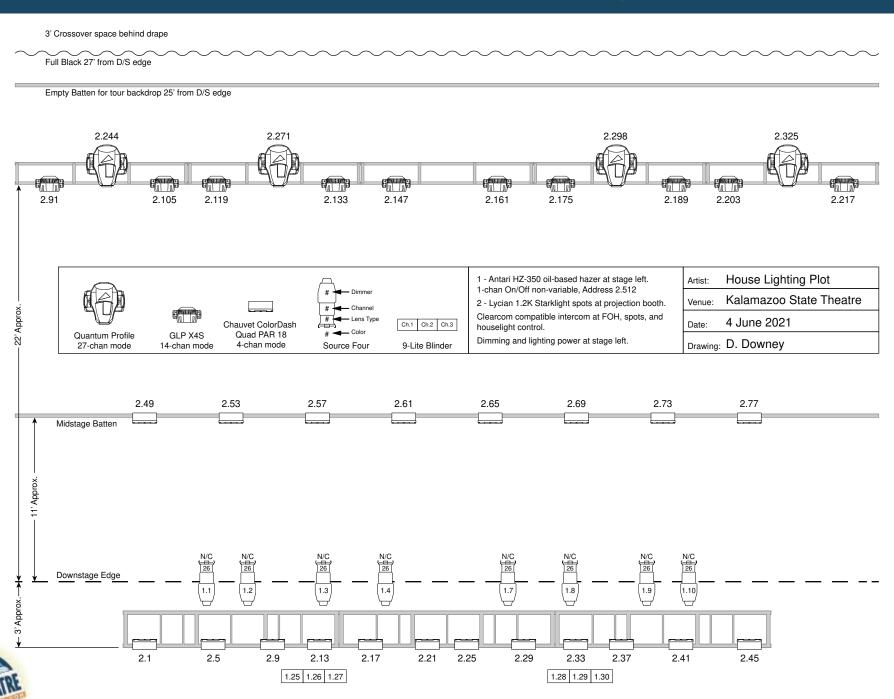
1	Principle dressing room with private shower and toilet
1	Auxiliary Room

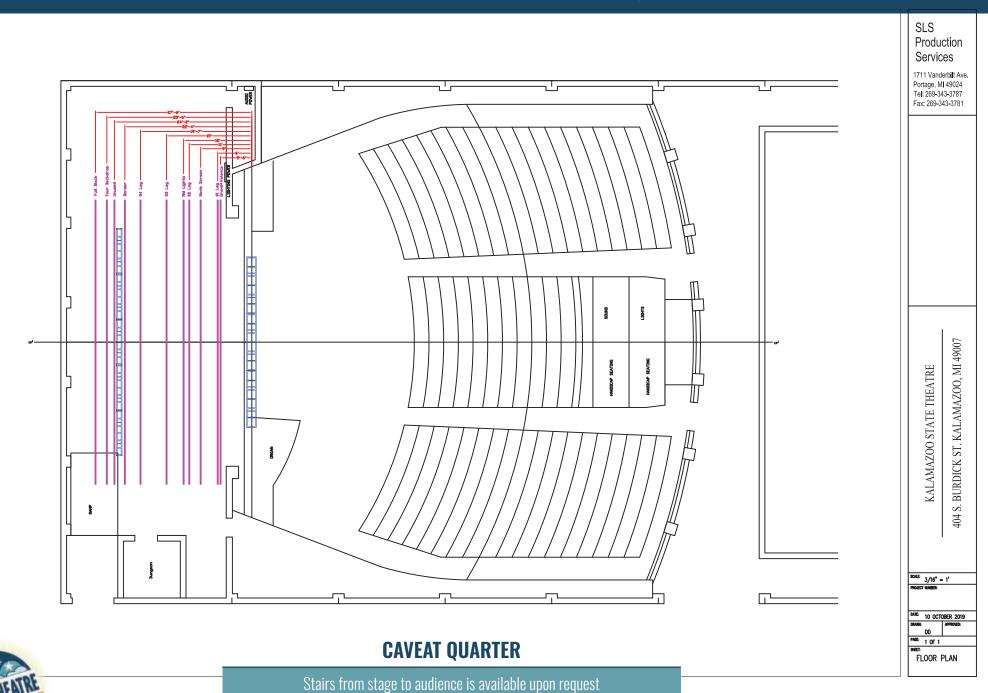
#### **THIRD LEVEL**

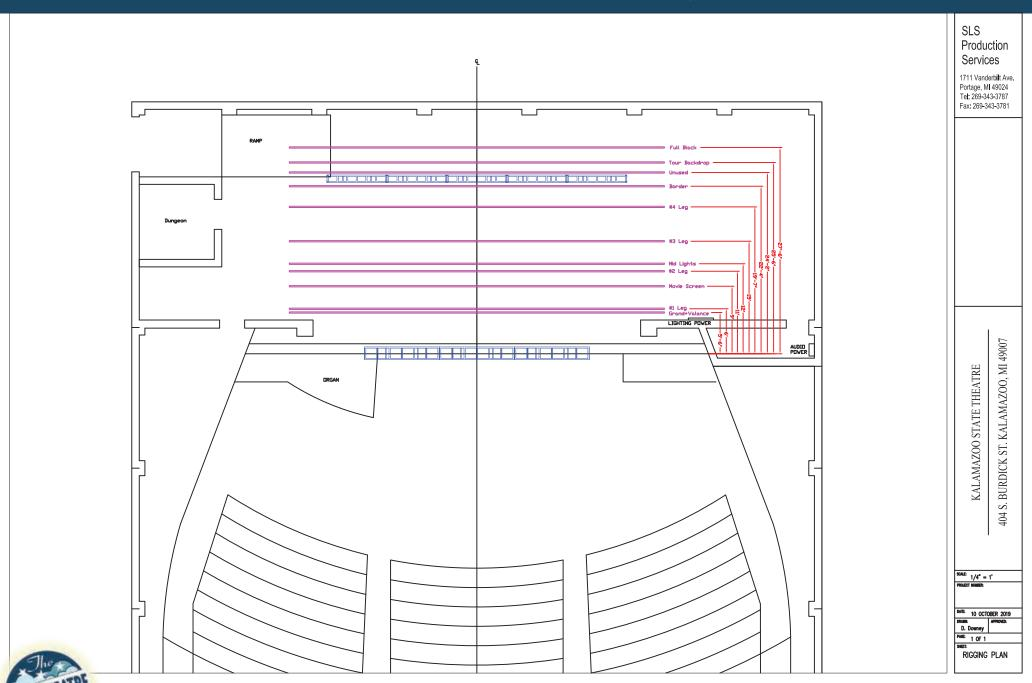












### PRODUCTION INFORMATION

STAGE DIMENSIONS	42' wide x 30' deep Includes crossover, 27' working depth
STAGE HEIGHT	3'4" from auditorium floor to lip of thrust
PROSCENIUM OPENING	43'7" W X 28' H
GRID HEIGHT	64'
PROSCENIUM RIGGING POINTS	4 points Downstage of proscenium, limit 1 ton per point (already being used)
AUDIO MIX LOCATIONS	House right from center
LIGHTING OPERATOR LOCATION	60' from stage, 8' x 12'
COURTESY OUTLETS	5 down stage left 1 down stage right
SPOTLIGHTS	2 x 1.2k Lycian Starklights

### **IN-HOUSE AUDIO OWNED BY SLS:**

JBL 4888 MAINS (10 PER SIDE)

JBL 4880 SUBS ON THE STACKED (2 PER SIDE)

JBL 4882 SUBS STACKED (4 PER SIDE)

JBL AC 18 FRONT FILL (3)

JBL AC 115 FRONT FILL/CORNER FILL (2)

**JBL 5 WAY PRESET** 

**CROWN HD AMPLIFIERS** 

DBX 4800 SYSTEM MATRIX AT FOH

AVO PEARL EXPERT LIGHTING DESK

**WiFi** – Fiber Metro E (up to 250Mbps / up to 15 Mbps upload) A-Symmetrical



